

**IROQUOIS MIDDLE SCHOOL** 48301 Romeo Plank Rd. Macomb, MI 48044 (586)723-3700 Fax (586) 723-3701





Mr. Christopher Gardner, *Principal* Mr. Scott Abraham, *Assistant Principal* 

MISSION STATEMENT

We, the Iroquois Middle School community, will provide a safe, supportive, challenging environment that encourages students to reach academic potential, develop respectful behaviors, and become responsible and successful citizens.

February 6, 2024

Dear Parents and Community Members,

We are pleased to present you with the Annual Education Report (AER), which provides key information on the 2022-23 educational progress for Iroquois Middle School. The AER addresses the complex reporting information required by federal and state laws. The school's report contains information about student assessment, accountability, and teacher quality. If you have any questions about the AER, please contact the school administration for assistance.

The AER is available for you to review electronically by visiting the following website: <u>Iroquois</u> <u>AER Link</u> or you may review a copy in the main office at your child's school.

For the 2022-23 school year, schools were identified based on previous years' performance using definitions and labels as required in the Every Student Succeeds Act (ESSA). A Targeted Support and Improvement (TSI) school is one that had at least one underperforming student subgroup. An Additional Targeted Support (ATS) school is one that had a student subgroup performing at the same level as the lowest 5% of all schools in the state. A Comprehensive Support and Improvement (CSI) school is one whose performance was in the lowest 5% of all schools in the state or had a graduation rate at or below 67%. Some schools are not identified with any of these labels. In these cases, no label is given. Our school has not been given one of these labels.

At Iroquois Middle School, our staff strives for continuous improvement in ourselves and in our students. We know from MSTEP data, one of our key challenges is to close the achievement gap of our English Language Learners. In an effort to close this gap, we continue to place ELL students into our English Immersion class. This intervention has proved successful for these students.

Additionally, our students continue to show growth on the NWEA Measures of Academic Progress (MAP) assessment which is used as our local district assessment for reading and math in all grades, 6-8. In an effort to increase student achievement and close achievement gaps, the

# **BE RESPECTFUL, TAKE OWNERSHIP & ACT RESPONSIBLY**

NOTICE OF NONDISCRIMINATION It is the policy of Chippewa Valley Schools not to discriminate on the basis of race, color, religion, national origin or ancestry, gender, age, disability, height, weight or marital status in its programs, services, activities, or employment. Inquiries related to nondiscrimination policies should be directed to: Civil Rights Coordinator, Assistant Superintendent of Human Resources, Chippewa Valley Schools Administration, 19120 Cass Avenue, Clinton Township, MI 48038 Phone: 586-723-2090 / Nondiscrimination inquiries related to disability should be directed to: Section 504 Coordinator, Director of Special Services, (same address) Phone: 586-723-2180 staff at Iroquois utilize a Multi-Tiered System of Support (MTSS) program targeting specific skills of students struggling in English Language Arts and Math. During data reviews, staff members utilize data from the NWEA MAP reading and math assessments to identify specific learning needs of each child, in addition to their classroom assessment data. Using this information, teachers determine areas of core instruction to be improved and enhanced with the assistance of reading and math intervention classes. Along with that, four At-Risk para-professionals work with students who are deemed at-risk to close their learning gaps. In addition to our MTSS program, staff members continue to provide students with learning experiences that will prepare them for rigorous curricular standards in all core subject areas.

State law requires that we also report additional information.

• Pupils are assigned to each individual building based upon the guidelines set forth by the Board of Education. Assignments are based upon the location of each student's residence. Transfer requests from within the district are also considered. The district also accepts applications from students who reside outside the district. Spaces are allotted at each school.

• In March of 2021, Chippewa Valley completed a comprehensive System Accreditation Engagement Review through Cognia, a nonprofit organization that provides quality assurance for schools, school districts, and education service providers. We have met rigorous Cognia Performance Standards and accreditation policies, demonstrated quality assurance through internal and external review, regularly analyzed student performance data, and consistently engaged in best practices in continuous improvement. The Engagement Review Team examined district and school improvement plans, reviewed data and artifacts, and interviewed stakeholders from schools and the community. The Team recommended to the Cognia Global Accreditation Commission that Chippewa Valley Schools earn the distinction of System Accreditation. This year, we have three school improvement goals we are working towards.

- 1. All students will be proficient in Mathematics.
- 2. All students will be proficient in Reading.
- 3. All students and staff will participate in fostering an environment of positive behavior and support.

• Chippewa Valley has established an integrated and dynamic relationship among curriculum/standards, instruction, and assessments. These practices are based on the Michigan State Standards. More information about CVS curriculum can be found in the links below:

http://www.chippewavalleyschools.org/academics/curriculum http://www.chippewavalleyschools.org/for-parents/.

# **BE RESPECTFUL, TAKE OWNERSHIP & ACT RESPONSIBLY**

NOTICE OF NONDISCRIMINATION It is the policy of Chippewa Valley Schools not to discriminate on the basis of race, color, religion, national origin or ancestry, gender, age, disability, height, weight or marital status in its programs, services, activities, or employment. Inquiries related to nondiscrimination policies should be directed to: Civil Rights Coordinator, Assistant Superintendent of Human Resources, Chippewa Valley Schools Administration, 19120 Cass Avenue, Clinton Township, MI 48038 Phone: 586-723-2090 / Nondiscrimination inquiries related to disability should be directed to: Section 504 Coordinator, Director of Special Services, (same address) Phone: 586-723-2180 You can also find more information on the Michigan State Standards by visiting <u>https://www.michigan.gov/mde/services/academic-standards</u>.

• Chippewa Valley School District administers the NWEA Measures of Academic Progress® (MAP®) common benchmark assessments to all students in grades K-10 in the areas of Mathematics and English. NWEA computerized adaptive assessments are administered two to three times throughout the school year. The purpose of these assessments is to provide data on individual students' growth. The resulting data allows teachers to see the instructional ranges within their classroom and target their instruction to better meet their student's specific needs. For more information on Chippewa Valley's balanced assessment program, please visit our district assessment page

http://www.chippewavalleyschools.org/academics/assessment.

• Iroquois parents are very interested in the academic progress of their student(s). Attendance for the Parent Teacher Conferences exceeded 60% for the 2022-2023 school year. In addition, good communication by teaching staff through the district parent portal keeps parents informed on the academic progress of their student(s).

• Iroquois Middle School's mission is to provide an environment that encourages students to reach academic potential, develop respectful behaviors, and become responsible and successful citizens.

Through the continuing efforts of our Iroquois staff, students, parents and the Chippewa Valley School District, our students will develop the strategies and skills necessary to become responsible and successful citizens.

Sincerely,

Chris Gardner Principal

# **BE RESPECTFUL, TAKE OWNERSHIP & ACT RESPONSIBLY**

NOTICE OF NONDISCRIMINATION It is the policy of Chippewa Valley Schools not to discriminate on the basis of race, color, religion, national origin or ancestry, gender, age, disability, height, weight or marital status in its programs, services, activities, or employment. Inquiries related to nondiscrimination policies should be directed to: Civil Rights Coordinator, Assistant Superintendent of Human Resources, Chippewa Valley Schools Administration, 19120 Cass Avenue, Clinton Township, MI 48038 Phone: 586-723-2090 / Nondiscrimination inquiries related to disability should be directed to: Section 504 Coordinator, Director of Special Services, (same address) Phone: 586-723-2180



# Student Growth Summary Report

Aggregate by School

Term:Spring 2021-2022District:Chippewa Valley Schools

Norms Reference Data: Growth Comparison Period: Weeks of Instruction:

Grouping:

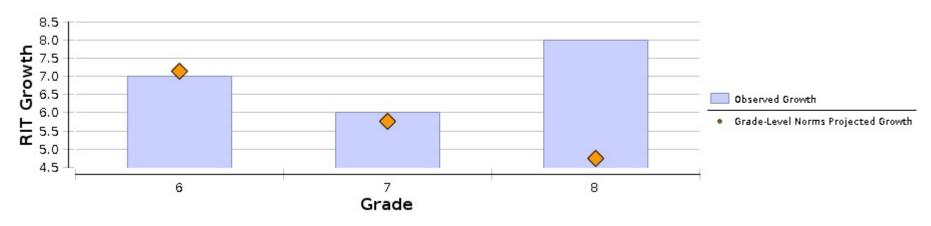
Small Group Display:

2020 Norms. Fall 2021 - Spring 2022 Start - 2 (Fall 2021) End - 26 (Spring 2022) None No

## Iroquois

Math: Math K-12																				
	Comparison Periods											Growth Evaluated Against								
		Fall 2021				Spring 2022			Growth		Grade-Level Norms			Student Norms						
Grade (Spring 20)	Total Number 22) of Growth Events	RIT Score	Standard Deviation	Achievement Percentile	Mean RIT Score	Standard Deviation	Achievement Percentile	Observed Growth	Observed Growth SE	Projected School Growth	Growth	School I Conditional Growth Percentile	Students With	Number of Students Who Met Their Growth Projection	of Students Who Met Growth	Student Median Conditional Growth				
6	262	213.9	14.8	49	220.5	13.7	46	7	0.4	7.1	-0.28	39	262	135	52	49				
7	249	221.9	15.1	60	227.7	15.3	60	6	0.4	5.8	0.02	51	249	122	49	45				
8	265	225.3	14.9	53	232.8	15.0	64	8	0.4	4.7	1.33	91	265	181	68	65				

## Math: Math K-12




#### Explanatory Notes

‡Growth Count provided reflects students with MAP results in both the Start and End terms. Observed Growth calculation is based on that student data.

Generated by: Niyoka Wright 1/1/24, 4:53:47 PM CONFIDENTIALITY NOTICE: This information may be confidential and legally protected from disclosure. © NWEA 2024. MAP is a registered trademark. NWEA, MAP Growth and MAP Skills are trademarks of NWEA in the U.S. and in other countries. © Copyright 2010. National Governors Association Center for Best Practices and Council of Chief State School Officers. All rights reserved.

Page 1 of 2

nwea



### Iroquois

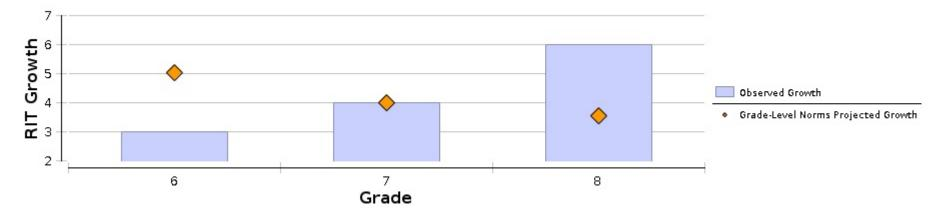
GROWTH

Language Arts:

Reading

Re	ading																		
						Comparison Periods						Growth Evaluated Against							
_			Fall 202	1	Spring 2022			Growth		Gra	de-Level N	orms	Student Norms						
	Grade (Spring 2022)	Total Number of Growth Events‡	Mean RIT Score	Standard Deviation	Achievement Percentile	Mean RIT Score	Standard Deviation	Achievement Percentile	Observed Growth	Observed Growth SE	Projected School Growth	Growth	School Conditional Growth Percentile	Students With Growth	Number of Students Who Met Their Growth Projection	Students Who Met Growth	Median Conditiona Growth		
	6	259	211.4	14.8	60	214.3	14.0	48	3	0.5	5.0	-1.43	8	259	116	45	41		
	7	242	215.8	13.2	61	219.3	12.8	58	4	0.5	4.0	-0.33	37	242	125	52	49		
	8	254	217.9	12.3	51	223.4	11.4	61	6	0.5	3.5	1.14	87	254	164	65	64		

Language Arts: Reading



#### Explanatory Notes

‡Growth Count provided reflects students with MAP results in both the Start and End terms. Observed Growth calculation is based on that student data.

Generated by: Niyoka Wright 1/1/24, 4:53:47 PM CONFIDENTIALITY NOTICE: This information may be confidential and legally protected from disclosure. © NWEA 2024. MAP is a registered trademark. NWEA, MAP Growth and MAP Skills are trademarks of NWEA in the U.S. and in other countries. © Copyright 2010. National Governors Association Center for Best Practices and Council of Chief State School Officers. All rights reserved.

Page 2 of 2

nwea



# Student Growth Summary Report

Aggregate by School

Term:Spring 2022-2023District:Chippewa Valley Schools

Norms Reference Data: Growth Comparison Period: Weeks of Instruction:

Grouping:

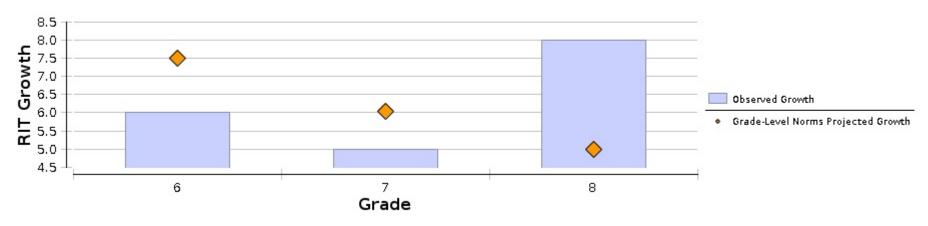
Small Group Display:

2020 Norms. Fall 2022 - Spring 2023 Start - 1 (Fall 2022) End - 26 (Spring 2023) None No

## Iroquois

Math	Math: Math K-12																		
						Compar	ison Periods		_		Growth Evaluated Against								
				Fall 2022			Spring 2023			Growth		Grade-Level Norms			Student Norms				
Gi	ade (Spring 2023)	Total Number of Growth Events‡	Mean RIT Score	Standard Deviation	Achievement Percentile	Mean RIT Score	Standard Deviation	Achievement Percentile	Observed Growth	Observed Growth SE	Projected School Growth	School Conditiona Growth Index	I Conditional Growth	Students With Growth	Number of Students Who Met Their Growth Projection	of Students Who Met Growth	Student Median Conditional Growth Percentile		
6		283	214.7	13.4	55	220.6	12.6	47	6	0.4	7.5	-0.81	21	283	125	44	41		
7		276	222.0	15.4	62	227.4	15.0	59	5	0.4	6.0	-0.34	37	276	135	49	44		
8		271	228.9	16.0	68	236.9	17.1	78	8	0.5	5.0	1.40	92	271	187	69	66		






#### Explanatory Notes

‡Growth Count provided reflects students with MAP results in both the Start and End terms. Observed Growth calculation is based on that student data.

Generated by: Niyoka Wright 1/1/24, 4:25:10 PM CONFIDENTIALITY NOTICE: This information may be confidential and legally protected from disclosure. © NWEA 2024. MAP is a registered trademark. NWEA, MAP Growth and MAP Skills are trademarks of NWEA in the U.S. and in other countries. © Copyright 2010. National Governors Association Center for Best Practices and Council of Chief State School Officers. All rights reserved.

Page 1 of 2





### Iroquois

GROWTH

Language Arts:

Re

Re	ading																
	-					Compar	ison Periods	Growth Evaluated Against									
_			Fall 202	2	Spring 2023			Growth		Gra	de-Level N	orms	Student Norms				
	Grade (Spring 2023)	Total Number of Growth Events‡	Mean RIT Score	Standard Deviation	Achievement Percentile	Mean RIT Score	Standard Deviation	Achievement Percentile	Observed Growth	Observed Growth SE	Projected School Growth	Growth	School I Conditional Growth Percentile	Students With	Who Met Their Growth	Students	<sup>9</sup> Student Median Conditional Growth Percentile
	6	265	210.7	13.8	58	213.4	13.4	43	3	0.5	5.3	-1.72	4	265	105	40	36
	7	263	214.8	14.8	57	219.1	13.8	57	4	0.5	4.3	0.03	51	263	144	55	51
	8	265	218.9	13.9	57	223.9	13.0	64	5	0.5	3.7	0.74	77	265	165	62	59

Language Arts: Reading



#### Explanatory Notes

‡Growth Count provided reflects students with MAP results in both the Start and End terms. Observed Growth calculation is based on that student data.

Generated by: Niyoka Wright 1/1/24, 4:25:10 PM

CONFIDENTIALITY NOTICE: This information may be confidential and legally protected from disclosure. © NWEA 2024. MAP is a registered trademark. NWEA, MAP Growth and MAP Skills are trademarks of NWEA in the U.S. and in other countries. © Copyright 2010. National Governors Association Center for Best Practices and Council of Chief State School Officers. All rights reserved.

Page 2 of 2

